

Rights Respecting Schools




UN Convention of the rights of the child 1989




Article 30 The right to practise one's own religion and culture.



Article 29 Education must develop a child's talents to the fullest




Article 24 Nutritious food and clean water




Article 12 The right to express an opinion




Article 19 **Protection from harm**



Want or Need?

















Progress Measures Value Added

Table 5.1.4: Key Stage 1 to Key Stage 2 value added Summary Report (KS12.VAExp)

Statistical significance tests have been performed on the data using a 95% confidence interval and, where the school value differs significantly from the corresponding national values for this group, it is highlighted in green (sig+) or blue (sig-).


	Value Added									Value Added by Subject 2014			
		2012		2013		2014		Mathematics		Reading		Writing (TA)	
	Number of pupils	School	National	School	National	School	National	School	National	School	National	School	National
	in latest year												
All Pupils	22	100.5	100.0	99.9	100.0	101.4	100.0	101.4	100.0	101.3	100.0	101.3	100.0
Gender				i									
Boys	10	100.9	100.0	99.9	100.0	102.0	100.1	101.8	100.4	102.1	99.9	102.0	↑ 99.6
Girls	12	100.2	99.9	99.9	99.8	101.5	99.8	101.7	99.6	101.3	99.9	101.4	100.3
Free School Meals*													
FSM	11	99.9	99.7	99.7	99.8	101.7	99.7	101.9	99.7	101.7	99.7	101.4	99.8
Non FSM	11	101.2	100.0	100.2	100.0	101.7	100.1	101.6	100.1	101.7	100.0	102.0	100.0
Children Looked After								1					
CLA	-	-	99.6	-	99.8	-	99.8	-	99.7	-	100.0	-	99.8
Not CLA	22	100.6	99.9	99.9	99.9	101.7	100.0	101.8	100.0	101.7	99.9	101.7	99.9
Disadvantaged pupils													•
Disadvantaged pupils	11	99.9	99.7	99.7	99.8	101.7	99.7	101.9	99.7	101.7	99.7	101.4	↑ 99.8
Other pupils	11	101.2	100.0	100.2	100.0	101.7	100.1	101.6	100.1	101.7	100.0	102.0	100.0
Prior Attainment				!				1					
Low	5	101.3	100.1	101.2	100.2	103.0	100.2	102.7	100.2	102.5	100.1	104.0	100.2
Middle	14	100.4	99.9	99.6	100.0	101.2	100.0	100.9	100.0	101.6	99.9	101.3	99.9
High	3	100.2	99.7	100.2	99.8	102.1	99.8	104.1	99.8	100.4	99.8	99.6	99.8
Non-mobile pupils				!									
Pupils on roll throughout years	21	100.5	100.0	100.1	100.0	101.8	100.0	101.8	100.0	101.8	100.0	101.8	100.0
5 and 6													
English as a First													
Language													
First Language - English	5	99.9	99.8	100.1	99.8	99.8	99.8	99.1	99.8	101.0	99.9	100.1	99.8
First Language - Other	17	101.1	100.8	99.9	100.8	102.3	100.8	102.6	101.1	101.9	100.2	102.2	100.6
Unclassified	-	-	99.1	-	99.2	-	99.1	-	99.0	-	99.4	-	98.9
Special Educational Needs													
Non-SEN	16	100.4	100.1	100.4	100.1	101.5	100.2	101.8	100.2	101.5	100.1	100.9	100.1
SEN without a statement	6	100.9	99.3	99.5	99.4	102.4	99.4	101.8	99.4	102.0	99.4	103.9	99.3
School Action	2	102.5	99.6	99.0	99.6	102.6	99.6	102.0	99.6	101.8	99.6	104.4	99.6
School Action Plus	4	100.5	98.9	100.0	99.1	102.3	99.1	101.7	99.2	102.1	99.0	103.7	98.9
SEN with a statement	-	-	97.6	-	97.9	-	97.9	-	98.0	-	97.8	-	97.6
								-		-			











Rights Respecting Schools